

$1\!\!/_{\!\!4}$ λ Mobile Antenna with Shock Spring for the 160 MHz Band

DESCRIPTION

- \blacktriangleright Sturdy, general-purpose $1\!\!/\!_4$ λ antenna in professional quality.
- > Available with glass fiber or stainless steel whip.
- > Stainless steel Z-mount with ball-joint and wing screw whip-fastening system.
- Available with bright or black-chromed metal parts (mount and whip):
 - MH 2-Z...: Bright version
 - MH 2-BZ...: Black version
- Simple mounting exclusively with access from the outside.
 Models with roof thickness from 2 mm to 7.5 mm mounting from the inside.
- > Choice between two connection principles:
 - Z-mount: FME-connection (supplied without cable).
 - > ZP4-mount: Permanently attached 4 m cable terminated with FME-connector.



ORDERING

Туре	Product No.	Description	Frequency
MH 2-ZP4	130000729	Glassfibre Whip	ZP4-mount with 4 m cable and FME-connector BRIGHT
MH 2- BZP4	130000742	Glassfibre Whip	BZP4-mount with 4 m cable and FME-connector BLACK
MH 2- ZP4R	130000730	Stainless Steel Whip	ZP4-mount with 4 m cable and FME- connector BRIGHT
MH 2- BZP4R	130000731	Stainless Steel Whip	BZP4-mount with 4 m cable and FME-connector BLACK
MH 2-Z	130000727	Glassfibre Whip	Z-mount with FME-system BRIGHT
MH 2-BZ	130000733	Glassfibre Whip	BZ-mount with FME-system BLACK
MH 2-ZR	130000740	Stainless Steel Whip	Z-mount with FME-system BRIGHT
MH 2-BZR	130000741	Stainless Steel Whip	BZ-mount with FME-system BLACK

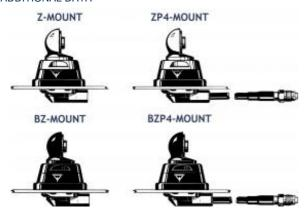
SPECIFICATIONS

Electrical			
Model	MH 2-Z		
Frequency	Tunable by cutting within: 144-175 MHz (Also applicable: 175-225 MHz)		
Antenna Type	Mobile whip antenna		
Polarisation	Vertical		
Impedance	50 Ω		
Maximum Input Power	150 W		
Gain (EIA RS-329-1)	0 dB		

Mechanical	
Materials	Whip: Conical glass fiber or stainless steel Chromed brass Spring: Stainless steel Mount: Chromed brass Weather- and shockproof plastics Stainless steel
Installation Torque	7.5 +/- 1 Nm
Colour	Bright or black, see above
Height	550 mm / 21.65 in.
Weight	Z-version: Approx. 230 g ZP4-version: Approx. 380 g
Mounting	21mm dia. hole (For roof thicknesses 2 mm up to 7.5 mm mounting hole should be 22mm dia.)
Mounting Plate Thickness	Max. 2.0 mm (Models up to 7.5 mm on request)



ADDITIONAL DATA



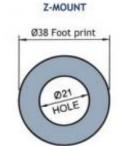
INSTALLATION

This antenna is supplied with type Z-mount. The whip is fastened to the mount by means of our standard ball-joint and wing screw system. The adjustable ball-joint ensures that the whip can always be mounted in a vertical position independent of the angle of the installation spot.

The Z-mount is particularly well suited for mounting on car-roofs because of its ability to be installed exclusively with access from the outside. The Z-Mount for roof thickness from 2 mm to 7.5 mm must be mounted from the inside.

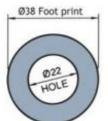
However, the antenna can be installed anywhere on the car, as the Z-mount is equally well suited for mounting on e.g. trunk or wing.

1. INSTALLATION DIMENSIONS



Build- in depth: 10.5 mm Mounting from the outside

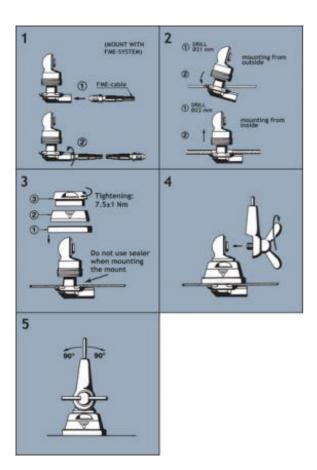
Z-MOUNT



Build- in depth: 10.5 mm Mounting from the inside

2. INSTALLATION STEPS



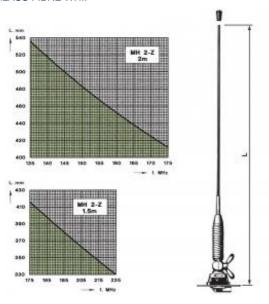


Do not use sealer on rubber gasket or other places.

3. TUNING

The antenna should always be tuned using an SWR-meter. The cutting diagrams below serve as a guide for this procedure.

GLASS FIBRE WHIP





STAINLESS STEEL WHIP

